

Contents lists

CON	MPANY PROFILE	2
1.	. General information :	2
2.	. Company Culture :	3
3.	Products Line (Brief):	3
4.	ORGANIZATION CHART OF YIKUN ELECTRIC CO., LTD	4
5.	. Company Award :	5
6.	Photos – Products on operation	6
7.	Photos - Meeting	6
ME	TAL OXIDE SURGE ARRESTER	7
1.	. General information :	7
2.	ROUTINE TEST ITEMS :	7
3.	. Service Condition :	7
4.	Our arrester features :	7
ZNC	O BLOCKS FOR SURGE ARRESTER	12
OUI	TDOOR FUSE CUTOUT	13
1.	. Application:	13
2.	Service Condition :	13
3.	OPERATION ORDER:	13
4.	Construction:	13
5.	. Technical specifications :	15
6.	STANDARDS APPLIED :	15
11-2	220KV COMPOSITE INSULATOR	16
1.	. General information :	16
2.	Composite suspension insulator	16
3.	Composite post station insulator	
4.	. Composite insulator for electrified railway	18
HIG	GH-VOLTAGE DISCONNECT SWITCH	19
1.	. Application	19
2.	Normal service conditions	19
3.	Main types:	19

ZW32-12 OUTDOOR HIGH-VOLTAGE VACUUM BREAKER	22
1. General Information:	22
2. Service Environmental Conditions	
3. Structure of Vacuum Circuit Breaker	23
4. Main Types of Vacuum Break Produced	23



Company Profile

1. General information:

Yikun Electric Co. Ltd. is a private-owned, high and new technology enterprise, which specializes in power distribution and transmission equipments. Our company was founded on Jun. 6th, 1994, we have ten years of manufacturing experience and became one of the biggest manufacturer and exporter of surge arrester in China. Our company was approved ISO9001 Quality Control System Certificate and 9 types surge arresters have got KEMA Type Test Report, which is the first company in China to pass the KEMA type test according to latest edition of IEC standard. Now our company is one of the 100 key-support enterprises in Wenzhou City and high-tech enterprise of Zhejiang Province as well as the member of the China Electrical Porcelain Surge Arrester Standardization Committee.

362 Yikun people working together will offer good service to all our customers both domestic and abroad with first-class quality, strict administration, high efficiency, and contribute to the development of power supply industry in the world.



Contact information:

Add: Hexiang Road, Aojiang, Pingyang, Wenzhou, Zhejiang, China (325401) Homepage: http://www.chinese-arrester.com or http://www.yikun.cn Email:

yikun@mail.wzptt.zj.cn

Tel: 86-577-63654851 /52/53

Fax: 86-577-63676863



2. Company Culture:

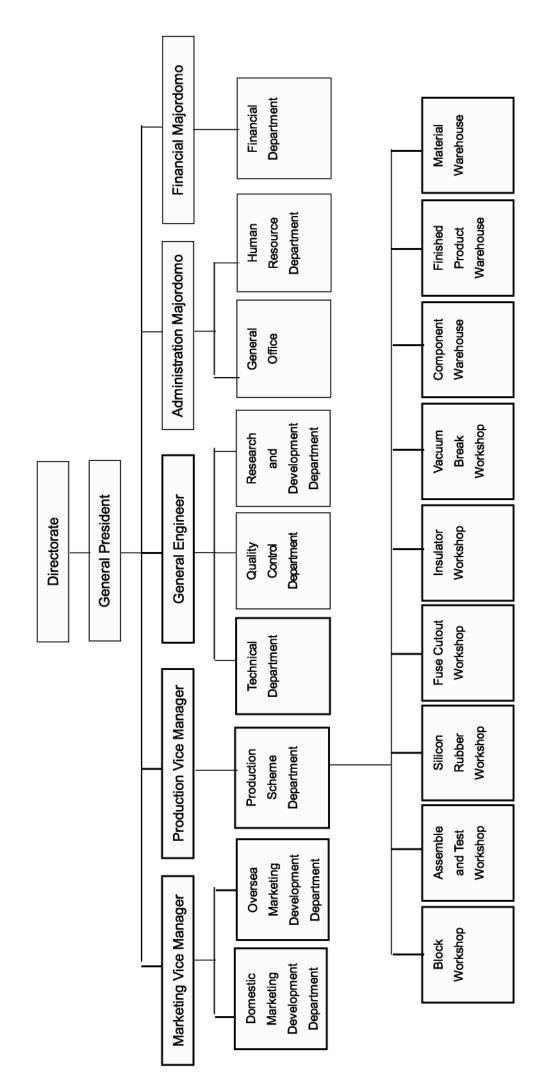
- z Company target: To became first-class electric equipment supplier in the world and promote the development of world electric industry.
- z Service tenet: To achieve customer first completely and satisfy customer with best service. z **Company spirit:**
 - 34 Responsibility: We have the altitude of being practical and realistic and have a strict requirement on ourselves with enjoyable and particular service. We respect for specification and standard, dare to face reality and take on the responsibility.
 - 34 Reliance: We emphasize on honesty and reputation, which means we must be honest to our company, our customer, to our colleague and to ourselves.
 - 3/4 Cooperation: We respect other with equality and trust on each other. We will learn from each other and make progress by benign competition. We are a united and strong collectivity.
 - 34 Participation: We want to share information and resource with our customers and colleague as well as sharing spirit wealth and material wealth created by us with efforts. " get from the society and return to the society", we will also share the spirit culture and material culture created by our company with the society.
 - ³/₄ Pursuing endless: We constantly strive to become stronger, transcend ourselves continuously, create and challenge continuously. We pullulate, pursue and develop together...

3. Products Line (Brief):

- 34 Gapless Metal Oxide Surge Arrester
- 3/4 Outdoor Fuse Cutout
- 34 Insulator
- 3/4 High-voltage Disconnect Switch
- 3/4 Vacuum Circuit Breaker
- 34 Assembly parts of above items, such as ZnO block for surge arrester, silicon rubber, disconnector, surge counter,

4. Organization Chart of Yikun Electric Co., LTD.

Ye Yikun Electric Co., Ltd.





5. Company Award:

Excluding domestic awards and type test approval, we have already got the following certificates:

- 3/4 ISO Certificate ISO9001:2000 (old version)
- 3/4 ISO Certificate ISO9001:2000 (latest version)
- 3/4 KEMA Type Approval for surge arrester: Type YH5W-9/28 3/4
- KEMA Type Approval for surge arrester: Type YH 10W-15/47 3/4
- KEMA Type Approval for surge arrester: Type YH 10W-24/75 3/4
- KEMA Type Approval for surge arrester: Type YH 10W-30/90 3/4
- KEMA Type Approval for surge arrester: Type YH 10W-60/165 3/4
- KEMA Type Approval for surge arrester: Type Y10W-60/160 3/4
- KEMA Type Approval for surge arrester: Type Y10W-120/312 3/4
- KEMA Type Approval for surge arrester: Type Y10W-120/295 3/4
- KEMA Type Approval for surge arrester: Type Y10W-198/485 3/4
- KEMA Type Approval for fuse cutout: Type YKFCO-15 3/4 KEMA
- Type Approval for fuse cutout: Type YKFCO-25 3/4 KEMA Type
- Approval for fuse cutout: Type HYKFCO-25

6. Photos – Products on operation





7. Photos - Meeting













Metal Oxide Surge arrester

1. General information:

Yikun Electric is specialized in producing 0.28~220 kV A.C System metal oxide surge arrester, electric railway surge arrester with porcelain and polymeric housing for protection electrical system and electric railway against over-voltage, meanwhile we are producing surge arrester used for special condition and area. We have produced metal oxide surge arrester for a long history and it is one of the enterprises which produce polymer housing arrester firstly in China. Yikun Electric imports the solid adhesive injection system from Taiwan Fuyuan Co., Ltd and the liquid glue auto-vulcanization shaping injector from America Engle Company. The silicone rubber material produced and applied technology keep ahead at home and abroad.

Yikun has especially designed surge arrester for international market and we have provided many arrester to many countries with high quality and competitive price. Meanwhile, we have won many international tender in South America, Middle East, Africa, Southeast Asia and Europe. The surge arresters produced by us have been welcomed by client and exported to many countries such as Iran, Jordan, Japan, Indonesia, Korea, India, Bangladesh, Nepal and. Till now, we receive many enquiries daily from all over the world, which have improved our quality and technology. Meanwhile we have tried our best to improve technology by ourselves, consequently, our 9 types of surge arresters have passed KEMA type test and got the test report (YH5W-9/28, YH10W-15/47, YH10W-24/75, YH10W-30/90, YH10W-60/165, Y10W-120/312 class 2, Y10W-60/160 class 3, Y10W-120/295 class 3, Y10W-198/485 class 3).

2. Routine test items:

Yikun produce surge arrester according to IEC 60099-4 and ANSI standard, also for every piece of arresters, we will perform routine test items specified in IEC as follows:

- I.) DC Reference voltage test
- Leakage current test under 0.75 U_{1 mA}
- III.) Partial discharge test
- IV.) Power frequency withstand voltage test
- V.) Resistive current test
- VI.) Residual voltage test

3. Service Condition:

- Ambient temperature: -50 $^{\circ}$ C $\sim +50$ $_{\circ}$ c
- II.) Altitude: above 1000m
- III.) Maximum wind velocity: 45m/s
- IV.) Earthquake intensity: 7 degree, 0.3g

Note: We also produce surge arrester used for heavy pollution area and coastal area, when place order, please specify your required creepage distance ratio and altitude.

4. Our arrester features:

Excellent Protective Performance: The metal oxide varistor have good response to steep front surge, excellent volt-ampere characteristics and high discharge capacity, which provides a very consistent protection



merit at steep front surge, lighting surge and swithing surge and enhance protective capability.

Reliable pressure relief function: the unique pressure relief device worked out upon latest achievements in this field, features precise operation, safely and reliability, which ensure MOA to release internal excessive pressure in any event to minimize fault effect

Unique sealing device: Excellent MOA to sealing is insured during its service life by weathering proof, thermalresistant and well elastic sealing gasket and unique sealing device as well as high sensitive leakage detectionhelium mass spectrometry.



60kV-120kVstation polymeric arrester



30kV station type polymeric arrester class 2



60kV stain type porcelain arrester class 2 with 20kA pressure relief



21-36kV polymeric arrester



9-15kV polymeric arrester



15-24kV porcelain arrester



198kV porcelain arrester with 40kA pressure relief



198kV polymeric arrester with 40kA pressure relief



30-120kV polymeric arrester

Yikun Electric Co., Ltd.
 Table1~2. Main Guaranteed Technical Particulars of MOA which have passed KEMA type test according IEC 60099-4 and ANSI Standard

Typica	Typical technical parameter of metal oxide surge arresters						
S.N	CHARACTERISTICS	VALUE					
-	System Nominal Voltage, KV	11	22	33	99	132	220
2	Type code of MOA	YH5W-9/28	YH10W-15/47	YH10W-30/90	Y10W-60/160	Y10W-120/295	Y10W-198/495
ဗ	System Highest voltage, KV	12	18	36	72.5	145	245
4	Rated Voltage of Arresters (Ur), KV	6	15	30	09	120	198
5	Continuous operating voltage (Uc), KV	7.65	12	24	46	92	156
9	Nominal discharge current (Ln), KA	5	10	10	10	10	10
7	High Current 4/10 Impulse withstand, KA	100	100	100	100	100	100
∞	Long duration current Impulse withstand upper value 2000 Ms, a	250	250	250	500	1000	1000
6	Steep current 1/20 Impulse Residual Voltage at 10 KA Impulse current, kv	32	40	66	175	330	580
9	Lightning current 8/20 Impulse Residual Voltage at 500/1000A Impulse Currents, kv						
	a. 5KA	25	42	85	150	275	450
	10KA	28	47	06	160	295	485
	20KA	34	55	101	175	315	525
11	Switching Current 30/60 Impulse Residual Voltage at 500/1000A Impulse Current as applicable., kv	21	27	69	130	280	455
12	Line Discharge class	I	I	I	Ш	Ш	Ш
13	Pressure Relief class & corresponding fault current, ka	В	В	В	4	4	A
		20	20	20	40	40	40
14	Arrester Insulation Impulse withstand voltage, kv	96	95	170	325	029	1050
15	Arrester Insulation wet power frequency withstand voltage, kv	20	55	06	140	275	460
16	Max. External RIV at 1 MHz measured at 1.05 times system highest Voltage, v	009≡	€ 500	€ 500	€ 500	€ 500	€ 500
17	Max. Partial discharge in the arrester at 1.05 time continuous operating voltage., pC	≥10	≤10	≤10	≥10	≥10	≥ 10
18	Creepage distance, mm	386	520	1007	2450	4630	7000
NOTE	NOTE: If arrester with porcelain housing, type code should not include "H", for example, Y5W.	-9/27 stands for	9kV 5kA surge arr	ester with porcelai	n housing. We can	Y5W-9/27 stands for 9kV 5kA surge arrester with porcelain housing. We can produce both in porcelain housing	orcelain housing

and polymeric housing

Table 2

Ęġ.
င္ပ
ctric
Ĭ
Υiku
1111

Typical t	Typical technical parameter of metal oxide surge arresters			
S.N	CHARACTERISTICS	VALUE		
-	System Nominal Voltage, KV	22	99	132
2	Type code of MOA	YH10W-24/75	YH10W-60/165	Y10W-120/295
3	System Highest voltage, KV	24	72.5	145
4	Rated Voltage of Arresters (Ur), KV	24	09	120
2	Continuous operating voltage (Uc), KV	19	46	92
9	Nominal discharge current (Ln), KA	10	10	10
7	High Current 4/10 Impulse withstand, KA	100	100	100
8	Long duration current Impulse withstand upper value 2000 Ms, KA	250	200	1000
6	Steep current 1/20 Impulse Residual Voltage at 10 KA Impulse current, KV	81	175	330
10	Lightning current 8/20 Impulse Residual Voltage at 500/1000A Impulse Currents:, KV			
	d. 5KA	89	150	295
	e. 10KA	75	160	312
	f. 20KA	81	175	330
11	Switching Current 30/60 Impulse Residual Voltage at 500/1000A Impulse Current as applicable., KV	89	130	260
12	Line Discharge class	I	II	=
13	Pressure Relief class & corresponding fault current, KA	8	В	В
		20	20	20
14	Arrester Insulation Impulse withstand voltage, KV	125	325	550
15	Arrester Insulation wet power frequency withstand voltage, KV	92	140	275
16	Max. External RIV at 1 Mhz measured at 1.05 times system highest Voltage, V	009 ≡	≥ 500	≥ 500
17	Max. Partial discharge in the arrester at 1.05 time continuous operating voltage., pC	≤10	≤10	≤10
18	Creepage distance, mm	009	1800	4630
NOTE: I	NOTE: If arrester with porcelain housing, type code should not include "H".			

Ye Yikun Electric Co., Ltd.
Table 3. Main technical parameter for surge arrester range from 3-220kV which is conform to IEC and ANSI standard

Continuous	/5 u steel	o current	8/20µs lighti	ing impulse	30/60 µ swit	g	2ms rec	ctangular	4/10 µ h		Insulation h	current Insulation housing withstand	(
an .	voltage KVoperating voltage residual voltage, KV		residual voltage, KV	age, KV	residual voltage	age KV	current, A		impulse	₹	voltage, KV		Creepage
	5KA 1	10KA	5KA	10KA	5KA	10KA	5KA	10KA	5KA	10KA	Lightning impulse	Power frequency	distance, mm
—	10	10.6	8.9	9.4	6.8	7.1	100	250	65	100	40	18	105
\sim	20	21	18	19	13.6	14	100	250	65	100	09	25	227
က	30	31.7	26.8	28.2	20.4	21.2	100	250	65	100	09	25	227
ല	33	34.8	29.5	31	22.4	23.3	100	250	65	100	75	30	232
က	36.4	38.4	32.5	34.2	24.7	25.7	100	250	65	100	75	30	386
14	40	42.2	35.7	37.6	27.1	28.2	100		65	100	95	40	386
l rO	50.1	52.8	44.7	47	34	35.3	100		65	100	105	45	386
1 (0	9 09	63.3	53.6	56.4	40.7	42.3	100	250	65	100	125	55	493
യ	9.99	70.3	59.5	62.6	45.5	47	100		65	100	125	55	493
_	3 9.97	6'08	68.4	72	52	54	200	400	9	100	125	55	009
8	86.4	91.2	77.1	81.2	58.6	6.09	200	400	99	100	125	55	1065
ြ	95.8	101.1	85.5	06	65	29	200	400	92	100	170	70	1065
_	107.9	113.9	96.3	101.4	73.2	76.1	200	400	65	100	170	70	1220
1	115	119	105	110	78	84	250	400	92	100	185	85	1340
		170		160		130		200		100	550	140	2268
_		223		191		155		200		100	550	140	2268
		265		237		188		200		100	550	175	3168
	.,	330		295		280		200		100	650	275	4630
	4,	280		485		455		1000		100	1050	460	7000
	9	631		520		488		1000		100	1050	460	7300



ZnO Blocks for surge arrester

Our company also produce zinc oxide varistor for surge arrester range from Dia 32~Dia 82mm, which is suitable for all kinds of 5kA and 10kA surge arrester. Our varistor can withstand high current impulse 65kA and 100kA, the arrester assembled by our varistor have passed KEMA type test and it have been exported to many countries such as Yugoslavia, Turkey, India, Pakistan, Iran, Korea, Japan and Argentina.

Technical table of ZnO Varistor

5kA rating ZnO Blocks

Voltage rating	kV	4	5	3
Specification		32×28±1 (4kV/pc)	32×34±1 (5kV/pc)	32×20±1 (3kV/pc)
V1 mA Value	kV	5.86.1	7.47.6	4.54.6
Residual voltage Ratio		1.80	1.80	1.80
Max Residual voltage	kV	10.511	1313.7	8.1 8.3
2ms Rectangular current imp	ulse A	150	150	150
4/10 High current impulse	kA	65	65	65
Leakage current in 75% V1 r	n A A	15	15	15

10kA rating ZnO Blocks

Voltage rating	kV	4	5	3
Specification 42×28±	1		42×34±1	42×20±1
		(4kV/pc)	(5kV/pc)	(3kV/pc)
V1 mA Value	kV	5.86.1	7.47.6	4.54.6
Residual voltage Ratio		1.85	1.85	1.85
Max Residual voltage	kV	10.711.5	13.714.2	8.48.6
2ms Rectangular current impu	se A	250	250	250
4/10 High current impulse	kA	80	80	80
Leakage current in 75% V1 m	A A	15	15	15



ZnO Varisror for surge arrester



Disconnector

Note: We also produce 3kV/10kA class 2 (Size: Dia 52x21) and 3kV/10kA class 3 (Size: Dia72x21 and Dia 82x21)	



Outdoor Fuse Cutout

1. Application:

Drop-out fuse cutout is installed at the high-voltage side of transformer or distribution sub-line. It provides reliable over-current protection for primary distribution systems. Over-current protection safeguards an electric system from excessive currents produced by abnormal conditions such as line faults, line or equipment overloads, or equipment failures. It will provides full range over-current protection from minimum melt of a given fuse link to the maximum nameplate current rating.



2. Service Condition:

- Ambient temperature: -40 °C ~ +40 °c l.)
- II.) Altitude: up to 1500m above sea level.
- III.) Maximum wind velocity: 35m/s
- Earthquake intensity: 8 degree IV.)

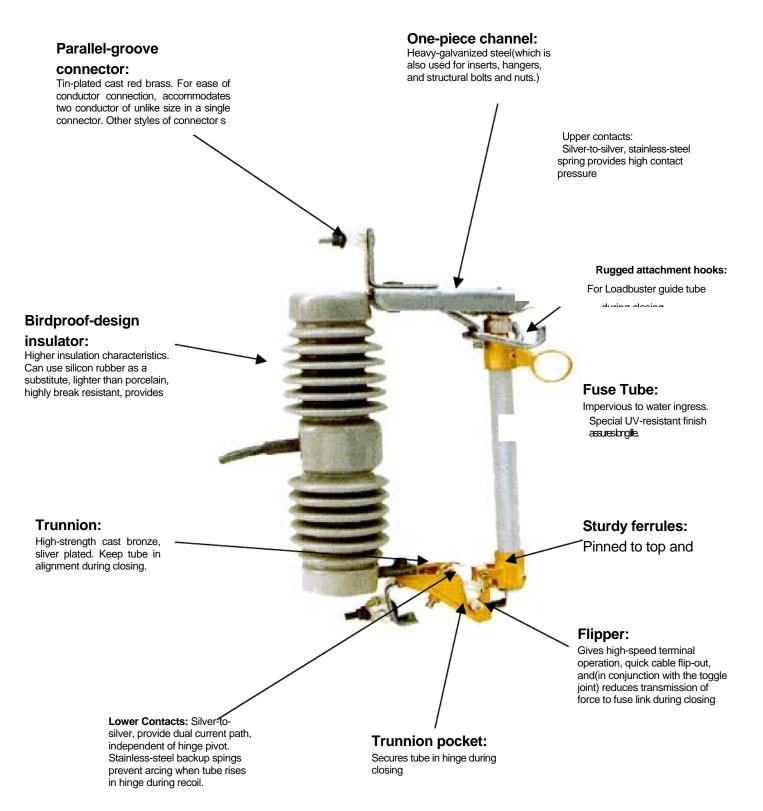
3. Operation order:

In normal operation, the fuse tube of cutout is at close position by tightening the fuse link. When fault occurs in system, fault current will make the fuse link melt quickly and create electric

arc with much gas and high pressure inside the tube, which will blow vertically along the inside tube to crush out the electric arc by drawing out. When fuse link melt, lower static contact will turn down because of losing tension and lock structure will discharge fuse tube that will drop-out to form a sensitive breaking position. When pullload is needed, using insulating pole to pull live contact. At that time, main static and live contact still touch together, then pull contacts continuously to separate auxiliary contact, which will create electric arc between auxiliary contacts. The electric arc will be tightened in the arc chute that will produce gas too and crush out the electric arc when the current is below zero.

4. Construction:


This cutout is composed of insulating base, a fuse tube and mounting bracket. Two sides of fuse tube fit with upper and lower contacts. This cutout is available with a 100A or 200A fuseholder. Detail construction please see attached picture:





5. Technical specifications:

Drawing No.	Type Code	Rated	Voltage, (KV) Power frequency withstand	BIL	Rated current (A)	Rated interrupting current Sym., (KA)	Creepage Distance (mm)	Weight (KG)
1	YKE1	11	40	110	100 (200)	10 (12)	250	7.3
2	YKE2	15	45	125	100 (200)	10(12)	350	8.5
3	YKE3	15	45	125	100 (200)	10(12)	350	8.5
4	YKE4	24	65	150	100 (200)	8(10)	540	12
5	YKE5	24	65	150	100 (200)	8(10)	470	13
6	YKE6	30	70	170	100 (200)	8(10)	700	15
7	YKE7	33	70	170	100 (200)	10(12)	720	15.5
8	YKE9	15	45	125	100 (200)	10	350	8.5
9	YKE10	24	65	150	100 (200)	8	460	11
10	YKE11	30	70	170	100 (200)	6	700	15
11	YKEFC2	15	45	110	100 (200)	10(12)	380	3.8



6. Standards applied:

- IEC 60282-2 a)
- ANSI/IEEE C37.40 b)
- ANSI/IEEE C37.41 c)
- ANSI/IEEE C37.42



11-220KV Composite Insulator

1. General information:

Composite insulator, characterized by small size, light weight, high mechanical strength, no zero value detection, easy installation and less maintenance, have become a new generation insulator for high-voltage transmission line. The composite insulator produced by our company has applied whole injection technique and the combination of hardware fitting and core has used compression technique, which is equipped with fullyautomatic detection damage inspection system. The top of hardware fitting have four layer sealing to eliminate the key-problem influencing the reliability of composite insulator----interface electric staving. Therefore, the advanced producing equipment and strict producing techniques have ensured our composite insulator's technical data to meet the requirement of IEC standard.

2. Composite suspension insulator

Table 1: Main dimensions and characteristics of suspension type composite insulator

No.	Туре	System nominal voltage kV	Rated mechanical tension load kN	Structure height mm	Electric arc distance mm	Min. nominal creepage distance, Mm	Power frequency withstand voltage 1min KV
1	FXBW3-35/70	35	70	61015	450	1015	95
2	FXBW3-35/100	35	100	61015	450	1015	95
3	FXBW3-66/70	66	70	87015	700	1900	185
4	FXBW3-66/100	66	100	87015	700	1900	185
5	FXBW3-110/70	110	70	11815	1000	3150	230
6	FXBW3-110/100	110	100	11855	1000	3150	230
7	FXBW3-220/100	220	100	21515	1900	6300	395
8	FXBW3-220/160	220	160	21515	1900	6300	395









3. Composite post station insulator

This product is suitable for the power station facilities. It possesses good water repellency, aging resistance, anti-electric leakage trace, anti-electric corrosion damage, very high anti-tension strength and anti-bending strength. Its mechanical strength, anti-shock, shake-proof and fragmentation-proof performances are good with light weight and convenient installation. Its top and bottom installation sizes are the same as the corresponding porcelain station post installation sizes so that they can be exchanged for us.

Table 2: Main dimensions and characteristics of post station type composite insulator

No.	Туре	System nominal voltage kV	Rated mechanical tension load kN	Structure height mm	Electric arc distance mm	Min. nominal creepage distance, Mm	Power frequency withstand voltage 1min KV
1	FPS-10.5/5	10	5	250	180	380	90
2	FZS-10/4	10	4	215	125	270	90
3	FZS-35/6	35	6	320	320	750	142







4	FZS-110/10	110	10	1080	1080	2750	170
---	------------	-----	----	------	------	------	-----



4. Composite insulator for electrified railway

This product applies to electrified railway tunnel with complex operating conditions. It can effectively prevent from the accidents of pollution and flashing and can reduce the workload for cleaning and maintaining. For its small dimension, it is an irreplaceable product by porcelain and glass insulators when the tunnel headroom is small.

Table 3: Main dimensions and characteristics of electrified railway type composite insulator

	Rated	Rated	Lighting full-wave	Power frequency wet	Min.nominal	Structure
Type No	voltage	Mechanical	impulse withstand	withstand voltage	creepage distance	height
	(KV)	load (KN)	voltage (KV)	(KV)	(mm)	(mm)
FQX1-25	25	60	270	130	1400	650
FQX2-25	25	60	270	130	1400	840
FQX3-25	25	60	270	130	1400	930









FQX4-25 25 60 270 130 1400



High-voltage Disconnect Switch

1. Application

Model GW1-10G outdoor high-voltage disconnecting switch is a single-phase AC 50Hz high-voltage switch equipment, used in electric power system with the rated current of 10KA, and for connecting or disconnecting power under voltage load

2. Normal service conditions

- Altitude is not more than 1500m.
- II.) Ambient temperature: upper limit+40, lower limit-30 for general areas and -40 for very cold areas.
- III.) Wind pressure is not more than 100Pa.
- IV.) Earthquake intensity is not more than Grade 8
- V.) Places without frequent violent quake.
- VI.) Common type is installed in the places without gas, steam, chemical deposit, salt-spray fog, dirt, and other explosive and corrosive matters which affect seriously the insulating and conducting property of disconnecting switch.

Note: Anti-pollution type applies to the area polluted seriously, but there should not be the matters which can result in fire and explosion.

3. Main types:



Series GW4



Series GW5


Table1: Technical data of Series GW4 & GW5

	Rated	Rated current	Disconnecting	switch (KA)	Earthed sw		
SN	voltage	(A)	Rated withstand	Rated instant	Rated withstand	Rated instant	Earthing method
	(KV)	()	current (peak)	withstand current	current (peak)	withstand current	
			50	20 (4s)	50	80	Non-earthed
GW4	12	4001000	80	31.5 (4s)			Single-earthed
	17.5	400 630	80	31.5			Double-earthed
	40.5	400 1250	80	31.3			
GW5	40.5	630		20 (4s)			
	69	1000	_ 50	31.5 (4s)			
	126	1250	80	31.5 (4s)			



1600/2000






Series GW9-10

Series HGW9-10

Table 2: Technical data of Series GW9-10 & HGW9-10

Series No.	Rated voltage	Rated	heat-stable current,4s	Dynamic stable current	Impulse withstand v	oltage (KV)	Power-frequency voltage (KV)	withstand
Series No.	(KV) (A)		(A)	(A)	Phase-to-ground	Between breakage	Phase-to-ground	Between breakage
GW9-10/200	10	200	12500	31500	75	85	38	42
GW9-10/400	10	400	12500	31500	75	85	38	42
GW9-10/630	10	630	12500	31500	75	85	38	42
HGW9-10/200	10	200	12500	31500	75	85	38	42
HGW9-10/400	10	400	12500	31500	75	85	38	42
HGW9-10/630	10	630	12500	31500	75	85	38	42



GW1-12G(D)/□-□



GN19-12(C)/-

Table 3: Technical data of Series GW1-12G(D)/-

Series No.	Rated voltage (KV)	Rated current (A)	Rated withstand current (peak) (KA)	Rated instant withstand current (KV)	Earthing method
GW1-12G/630	12	630	50	20	
GW1-12G(D)/1250	12	1250	100	40	Non earthed
GW1-12G(Dx)/630	12	630	50	20	D1: Static contact earthed
GW1-12G(Dx)/1250	12	1250	100	40	D2: Dynamic contact earthed



Table 4: Technical data of Series GN19-12(C)/-

Opring No.	Rated voltage	Rated current	Rated withstand	Rated instant
Series No.	(KV)	(A)	current (peak) (KA)	withstand current (KV)
GN 19-12/400-1.25	12	400	31.5	12.5
GN 19-12/630-20	12	630	50	20
GN 19-12/1000-31.5	12	1000	80	31.5
GN 19-12/1250-31.5	12	1250	80	31.5
GN 19-12C/400-12.5	12	400	31.5	12.5
GN 19-12C/630-20	12	630	50	20
GN 19-12C/1000-31.5	12	1000	80	31.5
GN 19-12C/1250-31.5	12	1250	80	31.5

ZW32-12 Outdoor High-voltage Vacuum Breaker

1. General Information:

ZW32-12 outdoor high-voltage pole vacuum breaker is outdoor distribution equipment with 12 kV rated voltage and three-phase A.C 50Hz. It is mainly used for breaking, close and open load current as well as over-load current and short circuit current in electrical system. It is suitable for applying to transformer substation and distribution system of industrial enterprise as protection and control and also for rural electrical network area, which means it is specially used for reconstruction of rural electrical network and urban electrical network.

2. Service Environmental Conditions

- I.) Altitude is not more than 2000m.
- II.) Ambient Temperature: within the range of 45 t o +40, and the variation of the day temperature is not more than 25
- III.) Wind Speed no more than 34m/s
- IV.) Unstable for the flammable explosivechemic erode and exquisite vibratile place
- V.) Polluted Level IV
- VI.) Earthquake strength not in excess of 8 degree



ZW32 type without disconnecting switch



ZW32 type with disconnecting switch

3. Structure of Vacuum Circuit Breaker

1.upper out line

2.upper support insulating sleeve

3.vacuum eliminate-arc room

4.electric clamp

5.soft connector

6.pull pole

7.lower support insulating sleeve

8.compress spring

9.suspend angle

10.mechanical box

11.spring operating mechanical

12.current transformer

13. lower out line

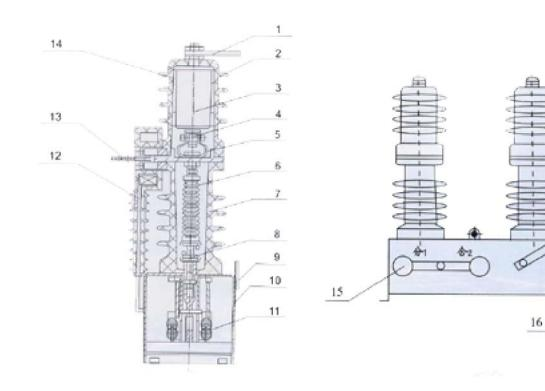
14.insulating rubber

15.on-off operating pole

16.power storage operating pole

17.on-off state display

18.circuit controlling socket



4. Main Types of Vacuum Break Produced

- 1. ZW32-12 Outdoor High-Voltage Vacuum Break
- 2. ZW8-12 Outdoor High-Voltage Vacuum Break
- 3. ZW6-12/630-20 Outdoor High-Voltage Vacuum Break

17

Technical Parameter for the ZW32-12 Outdoor High-Voltage Vacuum Break

(Service Environmental Conditions is as above mentioned)

	Environmental Conditions is as above mentioned)		
No	Item	Unit	Value
1	Rated voltage	kV	12
2	Rated frequency	Hz	50
3	Rated current	А	630
4	Rated short-circuit breaking current	kA	20
5	Rated withstand current (peak)	kA	50
6	Rated instant current withstand/duration	kA/s	20/4
7	Rated withstand current (peak)	kA	50
8	Service life of mechanism	times	10000
9	Times of switch on/off at Rated cut-off current while short-circuit	times	30
10	Power-frequency voltage withstand (1min) phase-phase, phase-earth, breakage	kV	34(wet) 42(dry) / 49(dry)
11	Lightning voltage withstand voltage (peak)	kV	75/85
	phase-phase, phase-earth, breakage		_
12	Power-frequency voltage withstand (1min) of controlling circuit	kV	2
13	Operating Voltage	V	AC220, DC220 AC110, DC110

Technical Parameter for the ZW8-12 Outdoor High-Voltage Vacuum Break

Service Environmental Conditions:

- l.) .Altitude is not more than 1000m.
- +40. .Ambient Temperature: within the range of -II.)
- .Wind Speed no more than 34m/s III.)
- .No regular exquisite quiver IV.)

No	Item	Unit	Value
1	Rated Voltage	kV	12
2	Rated Current	A	630400200
3	Power-frequency voltage withstand(1min)	kV	42
4	Lightning impulse withstand voltage(peak value)	kV	75
5	Rated short-circuit breaking current	kA	20
6	Rated switch-on current while short-circuit (peak value)	kA	50
7	4s instant current withstand	kA	20
8	Rated operating procedures		-0.3s, -180s
			(off), (on-off)
9	Breaking times of Rated short-circuit current	times	30
10	Service life of mechanism	times	10000
11	Service life of mechanism (Opening/Closing Coil)	V	DC220VAC220V
			DCAC
12	Allowed worn thickness of dynastic and static contacts	mm	3
13	Rated Current of overload trip	А	5



Technical Parameter for the ZW6-12/630-20 Outdoor High-Voltage Vacuum Break **Service Environmental Conditions**

- l.) .Altitude is not more than 2000m.
- +40. II.) .Ambient Temperature: within the range of -
- III.) .Wind Speed no more than 34m/s
- IV.) .Earthquake strength not in excess of 8 degree

No	Item		Unit	V	alue
1	Rated voltage		kV		12
2	Rated current		Α		630
3	Power-frequency withstand voltage(1min)		kV		42
4	Lightning impulse withstand voltage (peak value)	kV		75	
5	Rated short-circuit breaking current	kA		20	
6	Rated switch-on current while short-circuit (peak value)	kA	50		
7	Rated withstand current	kA		50	
8	4s instant current withstand	kA		20	
9	Rated operating Procedures			-0.	3s,-180s
9	Trated Operating Frocedures			(off)	, (on-off)
10	Rated short-circuit breaking current		times	times 30	
11	Service life of mechanism	times	10000		
12	Rated voltage of energy-storing Motor	V	110200		
12	Trated voltage of energy-storing Motor			ACDC	
13	Rated operating voltage (with CT spring device)	Opening Coil		200	100
'	(with of spring device)	Closing Coil	V	AC	DC





ZW32-12







1	14	Allowed worn thickness of dynastic and static contacts	mm	3